ne Community ne Family


# Southeastern Indiana's System of Care

# In collaboration with Indiana University



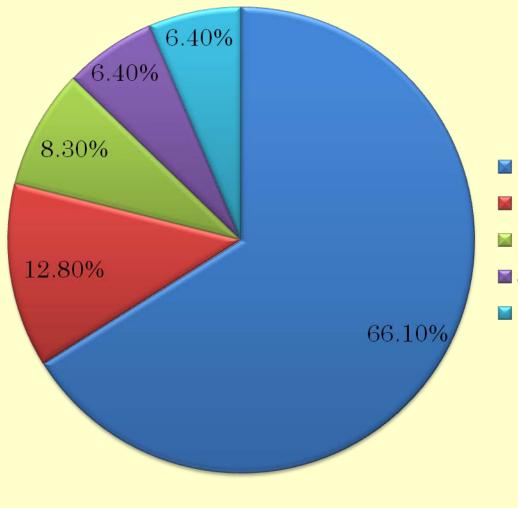
An Overview of the One Community One Family Evaluation Study Demographics of Youth involved in One Community One Family

- Average Age: 12.9 years
- Male Youth Involvement: 62%
- Female Youth Involvement: 38%
- 100% Caucasian



# **Youth Referrals by Services**

#### **Referral Source**



Mental Health
Child Welfare
Educational System
Juevenile Justice
Other

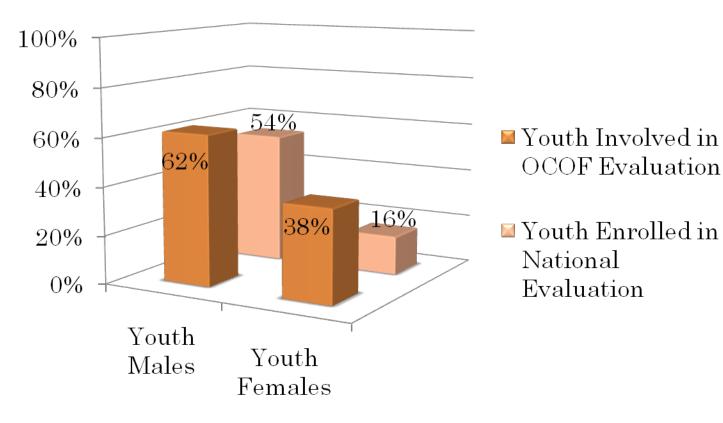


# Most Common Presenting Problems at Time of Enrollment


Most Common Presenting Problems at Time of Enrollment

Attention Problems	27.5%
Behavior Related Challenges	12.8%
Early Childhood Difficulties, RAD	12.8%
Post-Traumatic Stress Related Challenges	10.15
Bipolar Related Challenges	7.3%
Depression Related Challenges	6.4%
Other Issues	16.5%

\*Percentages are rounded and may not add up to 100

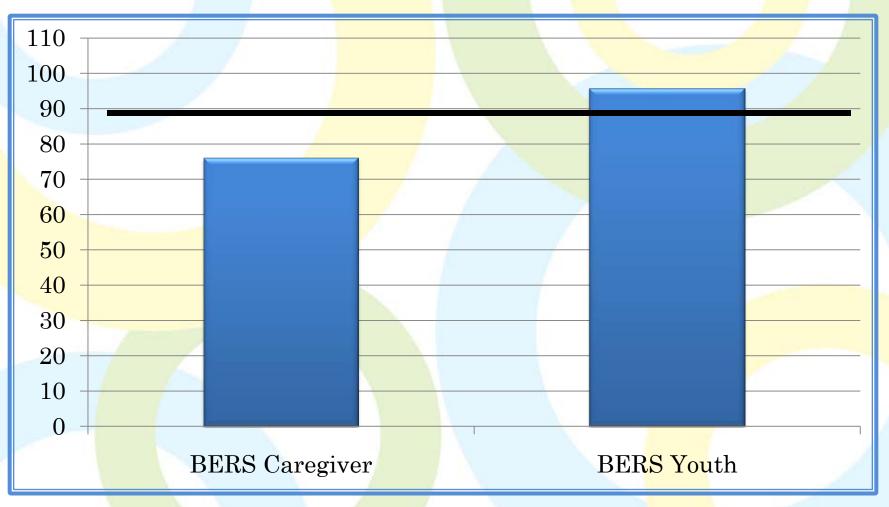


109 young people and their families have received services from One Community One Family since the beginning of the evaluation.



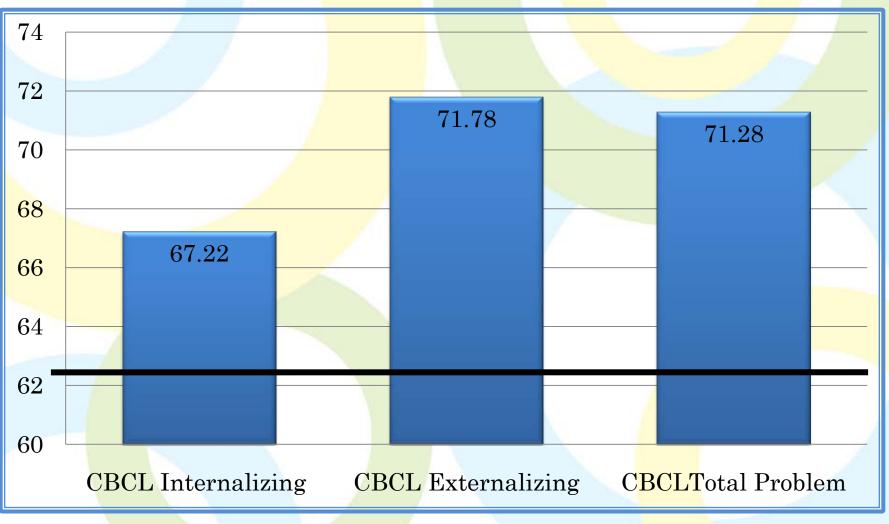
\*As of April 2011

#### Average Strengths Ratings at Enrollment



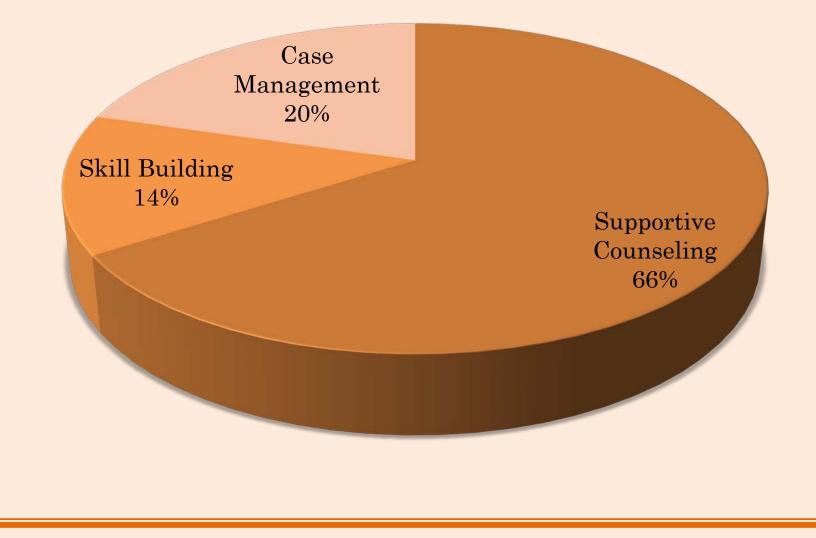
Behavioral and Emotional Rating Scale

#### Average CBCL Scores at Enrollment



Child Behavior Checklist

### Types of Peer Support Services with United Families





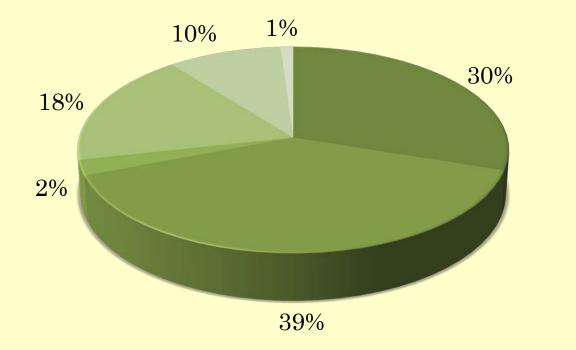
# Type of Peer Support Contact With United Families



73% of United Families counseling is done face to face with the client.

# United Families Parent Gathering Attendance by Location

Total Attendees 376



Aurora
Batesville
Brookville
Greensburg
Lawrenceburg
North Vernon

Parent Gatherings are held every month in different locations and a variety of topics are discussed.

# Calls to the One Community One Family Toll Free Number by County

Total Phone Calls 32

